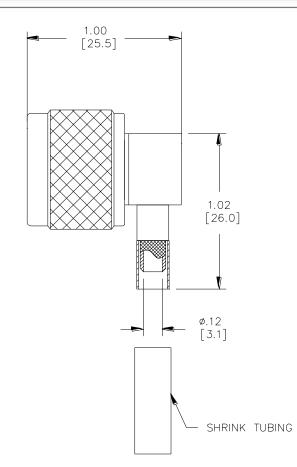


## Model 73049

N Type Right-Angle Plug, 50 Ohm, Crimp Type, RG 55, 142



Model 73049 N Type Right-Angle Plug, 50 Ohm, Crimp Type, RG 55, 142



#### **Features**

- DC 6GHz bandwidth.
- Connectors are precision machined.
- Meets interface requirements MIL-C-39012.
- Connector accepts cable types RG/U: 55, 142

#### **Materials**

Center Conductor, Male: Brass, Gold Plated Connector Body: Brass, Nickel Plated Crimp Ferrule: Copper, Nickel Plated Insulators: PTFE Gasket: Silicone Rubber

# Specifications

Impedance:	50Ω	
Frequency Range:	DC – 6GHz	
Contact Resistance:		
Center Conductor:	≤1.0 mΩ	
Outer Conductor:	≤0.2 mΩ	
Insulation Reistance:	≥ 5000 MΩ	
Dielectric Withstand Voltage:	1500V	
For CE compliance, do not hold in hand when		
voltages exceed 33 Vrms / 70 Vdc.		
VSWR:	≤1.5	
Number of Insertions:	500 cycles minimum	

### **Ordering Information**

Model: 73049

All dimensions are in inches. Tolerances (except noted):  $.xx = \pm .02$ " (,51 mm),  $.xxx = \pm .005$ " (,127 mm). All specifications are to the latest revisions. Specifications are subject to change without notice. Registered trademarks are the property of their respective companies.

USA: Sales: 800-490-2361 Technical Support: <u>technicalsupport@pomonatest.com</u> Fax: 425-446-5844 Europe: 31-(0) 40 2675 150 International: 425-446-5500 Where to Buy: <u>www.pomonaelectronics.com</u>

# www.valuetronics.com



### Model 73049

N Type Right-Angle Plug, 50 Ohm, Crimp Type, RG 55, 142

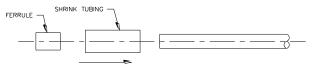
Cable Types and Crimp Die Information		
Connector Model #	Cable Groups	Crimp Die Cavity Size for Outer Ferrule
73049	RG 55, 142	.230 (5.9)

#### **Cable Assembly Instructions**

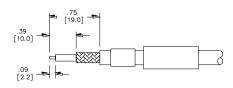
1. CUT CABLE END EVENLY AND PERPENDICULAR

EVEN CUT

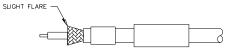




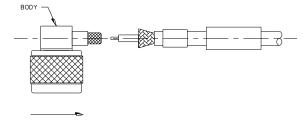
3. STRIP CABLE JACKET, BRAID AND DIELECTRIC TO SPECIFICATION LENGTHS.



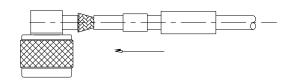
4. FLARE BRAD END SLIGHTLY.



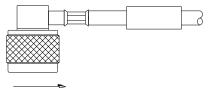
5. SLIDE CONNECTOR BODY OVER CENTER CONDUCTOR.

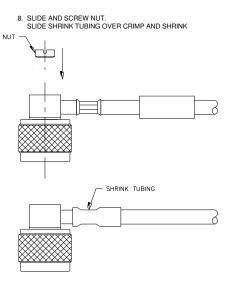


6. SLIDE OUTER FERRULE OVER BRAID AND UP AGAINST BODY ASSEMBLY.



7. CRIMP OPUTER FERRULE WITH APPRORIATE CRIMP TOOL.





 USA:
 Sales: 800-490-2361

 Technical Support:
 technicalsupport@pomonatest.com

 Fax:
 425-446-5844

 Europe:
 31-(0)
 40
 2675
 150
 International:
 425-446-5500

 Fax: 425-446-5844
 Sp

 Europe: 31-(0) 40 2675 150
 International: 425-446-5500
 the

 Where to Buy:
 www.pomonaelectronics.com
 the

# www.valuetronics.com

All dimensions are in inches. Tolerances (except noted):  $.xx = \pm .02$ " (,51 mm),  $.xxx = \pm .005$ " (,127 mm). All specifications are to the latest revisions. Specifications are subject to change without notice. Registered trademarks are the property of their respective companies.