

Electrical Safety Analyzer



ELECTRICAL SAFETY ANALYZER MODEL 19032/19032-P

General Electrical Safety Testing Solution

Electrical safety testing is the main item in electrical product quality test. All electrical products consist of Adapter, SMPS, Charger, House Appliance, Information technology product and Video product to perform electrical safety tests are required.

The 19032 series combines Hi-Pot, IR, GB, LC/ALC/DLC and Dynamic Function Test. The 19032 can reduce the space waste for 50% on manufacturing thus purchase more than one Hi-Pot tester isn't required. However, the 19032 be able to promote the efficiency of electrical safety testing on manufacturing in order to reduce risk on testing.

Open/Short Check (OSC)

Patent No. : 254135

All manufacturers have to solve the issues of error connection and test cable unconnected. Chroma 19032 equipped with up-to-date open/ short check function (OSC) for products testing.

Twinport TM Function

USA Patent No.: US6504381

The key factor affects the efficiency of manufacturing is the efficiency for electrical safety testing. Twinport function can lower the time of safety test, the safety workstation won't be a bottleneck in production line any longer.

Product Application

The 19032 can apply to versatile tests of electrical products includes quality assurance sampling inspection test, manufacturing test and development validation.

- · Power cord
- · Adapter, SMPS
- · House appliance
- · Information technology product
- · Medical equipment
- · Lab/testing equipment
- EMI FILTER

MODEL 19032/19032-P

Key Features :

- AC/DC/IR/GB/LC five instruments in one
- Function test up to 20A
- Programmable voltage output and limit
- OSC open/short check
- Flashover detection
- Human protection circuit
- Multi-scan device support dynamic leakage current test
- Standard RS232 interface
- Optional GPIB interface
- Large LCD panel
- Front panel lockout function
- Support PC software
- UL/TUV/CE









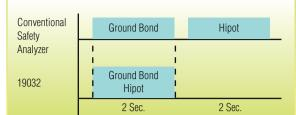






TWINPORT ™ HIPOT & GROUND BOND TEST FUNCTIONS (USA PATENT NO.: US6504381

The 19032 electrical safety tester has Twinport™ Technology. This patented and unique feature allow testing Hi-pot test and ground bond test simultaneously, it can cut test time in half and ideal for production test.



FLASHOVER DETECTION

The 19032 has Flashover Detection as other Chroma safety test series. Flashover is electricity transient or non-sequential discharge on inner or surface of insulation component which cause DUTs the original insulation feature loss, carbonation electrically conductive path generated and product damaged. Flashover can't be detected by leakage current, test voltage or shift rate of leakage current is required. Thus, Flashover Detection is one of inevitable inspection item in HV test.

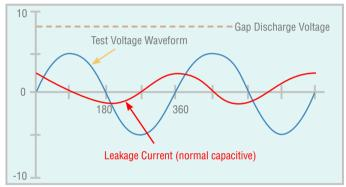


Figure 1: Normal Leakage Current Waveform

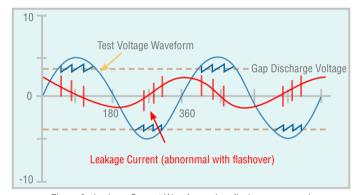
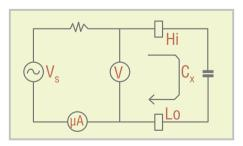


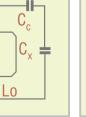
Figure 2: Leakage Current Waveform when flashover occurred

OPEN / SHORT CHECK (OSC) (PATENT 254135)

OSC function is used to check the connection is open (bad contact) or short (DUT short) during the test procedure. When open occurred during test procedure, no good product will be judged as good product. When short occurred during test procedure, screening earlier to reduce the damage on equipment for saving test cost.

Generally speaking, the DUT has capacitive load (Cx) from tens to thousands pF under normal status. To form a micro capacitance on open circuit interface once connection interrupted (as Cc in figure 2). Generally speaking, the capacitance is lower than 10pF thus total capacitance is far lower than the status of normal product. The capacitance is far higher than normal status when DUT short or close to short. Therefore, users judge the short problem by using high/low limit value of capacitance change.





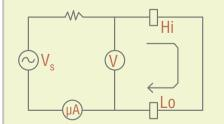


Figure 1: Normal Connection

Figure 2: Connection Open

Figure 3: Connection Short

CAPABILITY OF CONTROLLING CHROMA AC SOURCE (6400 / 61600 / 61500 SERIES)

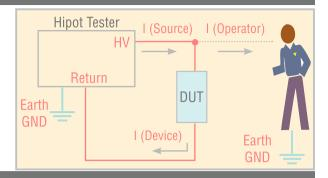
The manufacturers apply Chroma AC Source for power supply in order to promote input voltage stability of dynamic leakage current test. The 19032 can use RS232 interface to control AC Source related models to let you more convenience in testing dynamic leakage current.





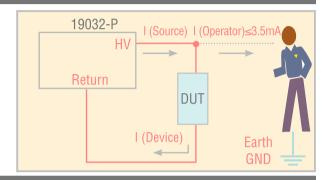
GFI HUMAN PROTECTION (19032-P)

The ultimate purpose of safety testing is protecting users from electric hazard. The 19032-P also has GFI function to protect operator. GFI function cut off the power output immediately while human body suffering electric shock. GFI function detects the current from Earth GND (loperator) and LOW terminal (Idevice). The voltage output will be cut off if the current is over 0.5mA.



FLOATING CIRCUIT FUNCTION (19032-P)

Chroma develops Floating circuit by all new technology in order to let operator to use safety test equipment safely. Whatever the operator touches any Hipot test terminal under Floating status. The earth leakage current is lower than 3.5mA, the operator won't be hurt by electricity.

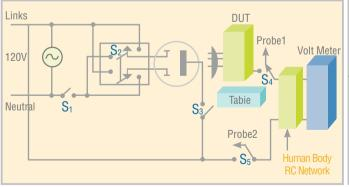


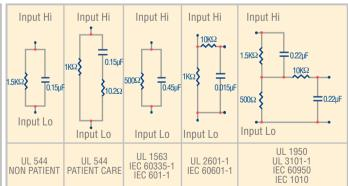
SUPPORT DYNAMIC LEAKAGE CURRENT TEST

The current brimmed after flow through insulation resistance, we called it as Leakage Current. When the leakage current contact with human body, the current flows to Earth via human body thus causes electric damage. The leakage current is testing under operating status. A human body RC network will be added in leakage current test, it can simulate the value of leakage current in real condition.

The leakage current has different test modes and standards in accordance with different safeties and test points. The most often seen current tests are Earth Leakage Current, Patient Leakage Current and Patient Slave Leakage Current.

The 19032 is used with different dynamic leakage current module and human body simulation equivalent circuit for the requirements of various safety modules. It can apply to Electrical Safety Testing of House Appliance, Video Product, Medical Equipment and etc.





MASS POWER HIPOT OUTPUT TEST (19032-P)

The High Limit of Hipot test currently is often from 5 to 10mA. However, there is still a few of DUTs such as Safety Integrated Analyzer of EMI Filter or large-sized motor require mass power. The 19032-P promote the power of 19032 largely to let it equipped with the capabilities of outputting and measuring AC 100mA/DC 20mA.

Integrate Mass power Hipot test with other safety tests as a integrated analyzer for the users to use higher leakage current or large-sized electrical safety equipment. This brings the best efficiency to production line and quality assurance inspection.

The design of 500VA also comply with the requirement of IEC/UL output power to add the selection function of "don't be protected by trip circuit under short current 200mA and 100mA"

LEAKAGE CURRENT SCANNER

Different safety standards have various leakage current requirements which includes test method and max. current output. Chroma 19032 is able to combine different scanners for safety needs. List as below table.



Option		HIPOT		GB		LC						
No	Name	General Application	Ports	Voltage Max	Ports	Current Max	Power Output	LC Probe	Earth LC	Touch LC	Patient LC	Patient Aux LC
A190301	9030A (Ext.)	customized	8 ports	5 ports B ports B ports F ports F ports 5 KVac 6 KVdc F to S		-	-			-		-
A190302	6000-01	customized	5 ports		3 ports	30A	-	-	-	-	-	-
A190303	6000-02	customized	3 ports		5 ports	30A	-	-	-	-	-	-
A190304	6000-03	customized	8 ports		-	-	-	-	-	-	-	-
A190305	6000-04	IT product House appliance	L+N to E P to S		-	-	300V/10A	-	•	-	-	-
A190306	6000-05	Lab/TN			-	-	300V/10A	P1&P2	•	•	•	•
A190308	6000-07	Medical equipment			-	-	300V/20A	P1&P2	•	•	•	•
A190350	6000-08*	Special Medical Audio & Video			-	-	300V/20A	P1&P2	•	•	•	•
A190307 A190309 A190342	6000-06 EMI Filter Test Fixture	-	L+N to E L to N		2 ports	30A	-	-	-	-	-	-

OPTIONAL FIXTURE

Chroma provides related test optional fixture for test requirement of different customers.

- Isolating Transformer: The isolating transformer is auxiliary and DUT floating connected while performing leakage current test. The above are described in the safety standard.
- Dummy Load : The main function of the fixture is to confirm the normality of the instrument before daily power on.
- · Bar-code Scanner: It can connect with 19032 directly.
- Current Transformer: It is able to rise ground bond test to 40A or 60A.
- · Universal Corded Product Adapter: By using this adapter to perform test directly for various types of plug in different countries.









Isolating Transformer

Dummy Load

Current Transformer

Universal Corded Product Adapter

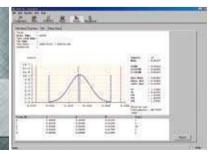
EST SOFTWARE / EST PROFESSIONAL

EST software can control Chroma 19032 to perform electrical safety integrated test. Having EST software, you can save test procedure and data directly as well as converting to EXCEL file for the convenience of management and statistical analysis.

- Program edit and GO/NG control
- Data bank
- Report function
- · Statistical analysis function
- Authority management function

EST software professional is capable of controlling Chroma 19032 & 19200 simultaneously, it lets multi channels scanning become your best tool in testing.







SYSTEM INTEGRATED APPLICATION (8900 ELECTRICAL EQUIPMENT ATS)

19032 can be integrated to Chroma 8900 electrical equipment ATS directly. 8900 electrical equipment ATS is the solution for solving electrical safety test and special function test. The system can combine different testers in the system according to different test requests what you need.


- Open Architecture
- · Procedure edit and GO/NG Control
- · Data bank and powerful auto report function
- · Statistical analysis function
- · Authority management function

Management of various types of different test reports and operation that these functions are indispensable for quality control and production line testing in a modern electrical manufacturer.

19032


19032-P

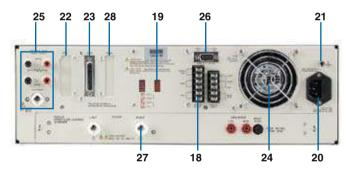





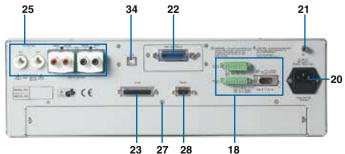
PANEL DESCRIPTION

- 1. Power Switch
- 2. LCD Display
- 3. Stop Key
- 4. Start Key
- 5. Cursor Keys
- 6. TEST Key
- 7. PRINT Key
- 8. SYSTEM Key
- 9. Cal-Enable (19032)
- 10. DATA Entry Key
- 11. Function Key
- 12. HV Output
- 13. DRIVE+
- 14. SENSE+
- 15. SENSE-
- 16. DRIVE-
- 17. Update Enable (19032)
- 18. Remote I/O
- 19. Line Voltage Selector
- 20. Power Cord Receptacle
- 21. GND Terminal
- 22. GPIB Interface
- 23. SCAN Interface
- 24. Fan
- 25. Rear Panel Output
- 26. I/O Control (9 pin)
- 27. Scan Box
- 28. RS232 Interface
- 29. Data Entry Keys/Program Keys
- 30. PASS Indicator
- 31. FAIL Indicator
- 32. DANGER Indicator
- 33. Floating Output (19032-P)
- 34. USB Interface (19032-P)









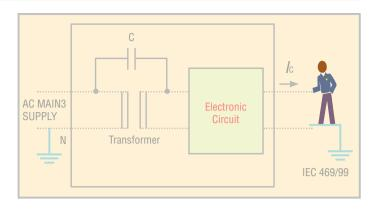


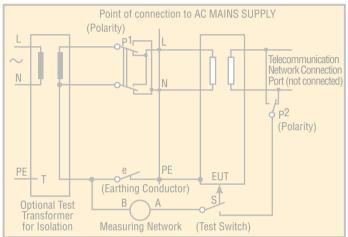
In digital time, information technology is close to our life. Desktop, notebook, LCD monitor, UPS, printer and projector that human may contact at any time. For ensure the safety of users, all products should do electrical safety testing. The 19032 offers all functions of safety test and Normal/Reverse as well as Single Fault switch function (LC Test) to reduce the load of manufacturing personnel.

Besides, output Floating of Telecommunication Network in IEC 60950 to perform dynamic leakage current test is required. The equivalent stray capacitance will also be generated on isolated transformer even it is Floating circuit. The stray capacitance results in leakage current, electrical hurt to users. The 19032 along with 6000-05 /07/08 leakage current scanner have P1/P2 measurement function which be able to measure dynamic leakage current on output terminal. It is the best solution for your testing on information technology product.

Main Test Item

- · Open Short Check
- · Ground Bond
- · AC/DC Hipot Test
- · Earth Leakage Current Test
- · Output Leakage Current Test





POWER SUPPLIES, ADAPTER AND CHARGER SAFETY TESTING

Power supply of electronic products are inclusive of SMPS, Adapter and charger that need to perform electrical safety test. According to various power design methods and test conditions, the 19032 offers programmable edit and solution to let you complete all tests at one time.

A lot of designs of power product, the insulation capability of input terminal (Primary) to output terminal (Secondary) is required to protect the damage inside component. Thus, the output terminal of Floating needs to perform Hipot test. The 19032 provides isolation test point with high voltage to let you no need to change fixture or cable by manually that performs P-S Hipot test directly after P-G Hipot test.



Moreover, if there is the danger can be touched at output terminal (Secondary), dynamic leakage current test also need to be performed.

Test Item Design Method	Open/ Short Check	Ground Bond	P-G Hipot Test	P-Case Hipot Test	P-S Hipot Test	S-case Hipot Test	Earth Leakage Current Test	Output Leakage Current Test
No Floating Ground	V	V	V	-	-	-	V	V
With Grounded output & Floating Ground output	V	V	V	-	V	V	V	V
No Ground Lead	V	-	-	-	V	-	-	-
Plastic sealed and three line input (part design will use a connection line with chock between the secondary groundand the primary ground)	V	-	-	V	V	-	-	-



Video products are inclusive of DVD recorder, LCD TV, audio amplifier, stereo and etc. These products have mass power output thus separately safety standards shared. The mainly circuit design of mass power is signal output terminal except temperature increasing and heat dissipation of electronic component. Open voltage of some video products are over 35Vac peak or 60Vdc peak that performs U1 dynamic leakage current test is required. U1 measurement circuit is added to the 19032 and P1/P2 measurement point provided that comply with the requirement of safety standard test.

Main Test Item

- · Open Short Check
- · Ground Bond
- · AC/DC Hipot Test
- · Earth Leakage Current Test
- · Output LC Test

SAFETY TEST OF HOUSE APPLIANCE (IEC 60335)

House appliance consists of oven, refrigerator, television, juicer and coffee machine that human may contact at any time. For ensure the safety of users, all products should do electrical safety testing. Except basic Hipot test, dynamic leakage current has various test regulations by different ground mode and operation method. About the regulations are as below table shown.

Main Test Item

- · Open Short Check
- · Ground Bond
- · AC/DC Hipot Test
- · Earth Leakage Current Test

for Class II appliances	0.25mA
for Class 0, Class 01 and Class III appliances	0.5mA
for Protable Class appliances	0.75mA
for Stationary Class Moto-Operated appliances	3.5mA
for Stationary Class Heating appliances	0.75mA or 0.75mA per kW rated power input of the appliances with a maximum of 5 mA, whichever is higher

SAFETY TEST OF MEDICAL EQUIPMENT (IEC 60601)

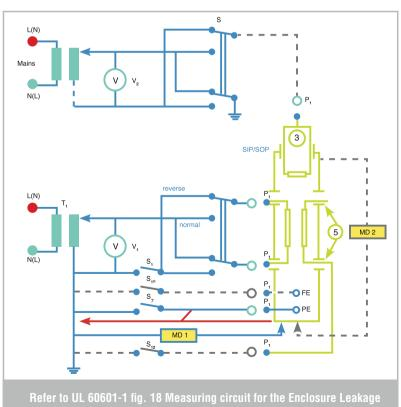
19032 + 6000-07 is a solution for electrical safety and function test of medical equipment. The safety standard of medical equipment is very strict. Because the medical equipment keeps in touch with the health of the doctor and patient frequently, make several electrical safety tests can't be ignored especially leakage current test which has already become the most important test in electrical safety test.

The safety standard of medical equipment has various of leakage current tests. Additionally, normal / reverse / single fault normal / single fault reverse four powers and earth switch, let medical equipment safety test difficulty and complexity further. The basic measuring circuit for the enclosure leakage current as below figure. In addition to measuring Type BF and CF is a special requirement for medical equipment. DC leakage current should be isolated separately and within 50uA limited which mentioned in medical safety standard. The function has already been added to the 6000-08 LC scanner.

Chroma 19032 + 6000-07/08 offer programmed edit and software support, let your test procedure of medical product not missing which save the test data directly to provide you the best test solution.

Main Test Item

- · Open Short Check
- Ground Bond
- · AC/DC Hipot Test
- Earth Leakage Current Test
- · Enclosure LC
- Patient LC



SPECIFICATIONS									
Model	19032 19032-P		Option	6000-04 ~ 08*					
Mode	AC/DC/I	Support Mode	AC/DC/IR/LC						
Withstanding Voltage Te	est	DUT Input Power							
Output Voltage	DC:0.05 ~ 6kV	, AC : 0.05 ~ 5kV	Capacity	AC: 300V / 10A / 20A max.					
Load Regulation	\pm (1% of reading \pm (1% of reading +0.1% of range) \pm 0.1% of range)		Short Protection Measurement Mode	20A, 250V fuse for DUT shorted					
Voltage Regulation	2	2V	land the Charge stanishing	DC - 1MHz					
Voltage Accuracy	$\pm (1\% \text{ of reading} \pm (1\% \text{ of reading} +0.1\% \text{ of range})$		Input Characteristic	Input Impedance : 1M//20pF Normal, Reverse,					
Cutoff Current	DC: 12mA, AC: 40mA DC: 20mA, AC: 100mA		Measurement Mode	Single Fault Normal,					
Current Resolution	·	ıA DC		Single Fault Reverse					
Current Accuracy	±(1% of reading +0.1% of range)	±(1% of reading +0.1% of range)	Measurement Devices	UL 544 NP ; UL 544 P UL 1563 ; UL 60601-1, IEC60601-1;					
Output Frequency		/ 60Hz	(Five measure	UL 3101-1, UL/IEC 60950, UL 1950-U1*; UL 2601-U1*					
Test Time		ec , continue	device)						
Ramp Time		9 sec, Off	401.00)	IEC60990					
Fall Time	0.1 ~ 99.	9 sec, Off		Line to Ground,					
Waveform		wave	Probe Connection	Line to P2,					
Insulation Resistance T	est			P1 to P2					
Output Voltage	DC : 0.0	05 ~ 1kV	HI-LO Limit						
Voltage Resolution	2	2V	LC HI-LO Limit	0 ~ 9.99mA, 1μA resolution					
Voltage Accuracy	±(2% of reading	±(2% of reading	Current HI-LO Limit	0 - 19.99Amp*					
	+0.5% of range)	+0.5% of range)	VA HI-LO Limit	0 - 4400VA					
IR Range	1MΩ ~	VA Resolution	0.1VA						
Resistance Resolution	0.1	*Different option have different specification.							
Resistance Accuracy	5% t	ypical							
Ground Bond Test			ORDERING IN	FORMATION					
Output Current	AC: 1 ~ 30A	AC: 3 ~ 40A	19032 : Electrical Safety Analyzer						
Current Accuracy	±(1% of reading +0.2% of range)	±(1% of reading +0.2% of range)		19032-P: Electrical Safety Analyzer (500VA)					
GR Range	10mΩ ~	- 510mΩ	A190301: 8HV Scanning Box						
Resistance Resolution	0.1	ΜΩ	A190302 : 5HV/3GC Scanner						
Resistance Accuracy	± (1% of reading + 0.1% of full scale)	± (1% of reading + 0.1% of full scale)	A190303 : 3HV/5GC Scanner						
Test Method	4 w	vires	A190304 : 8HV Scanner						
Flashover Detection		A190305 : Line Leakage Current Scanner (generally)							
Setting Mode	·	able setting	A190306: Hipot/Line Leakage/Probe Scanner (10A)						
Detection Current	AC : 20mA	, DC : 10mA							
Secure Protection Fund	tion		A190307 : L-N Scanner & Leakage Current Scanner						
Ground Fault Interrupt	-	0.5mA ±0.25mA AC	A190308 : Hipot/Line Leakage/Probe Scanner (20A)						
Floating Output	-	3.5mA, front output only	A190313: 500VA Isolation Transformer						
Panel Operation Lock		password	A190314: 1000VA Isolation Transformer						
Interlock		ES	A190316 : Dummy Load						
GO/NG Judgment Wind	ow		A190317 : Bar Code Scanner						
Indication,Alarm	Indication,Alarm GO: Short sound,Green LED; NG: Long sound, Red LED			A190321 : GPIB Interface					
Data Hold Least tests data memories			A190334 : Ground Bond 40A						
Memory Storage	50 setups with up t	A190337 : Ground Bond 60A							
Interface		A190338 : 19001 EST Software							
9pin D-sub I/O control /	RS232 / GPIB (Optional)	A190309 : EMI FILTER Scanner							
General									
Operation Environment Temperature : 0°C ~ 40°C, Humidity : ± 80 % RH			A190342 : EMI FILTER Test Box						
Power Consumption	Power Consumption No load : < 100 W With rated load : 800 W No load : < 100W Rated load : 1000W Maximum load : 1200W			A190343 : 19" Rack Mount Kit for Model 19032 A190344 : HV Gun					
Power Requirements	90~132Vac or 198~264Vac,		A190349: Universal Corded Product Adapter						
Weight	Approx. 20KG(19032) 25KG		A190708 : ARC Verification Fixture						
*All and a file at large and a district	/ Ipprox. 2010(19002) 2510	(100021)	111111111111111111111111111111111111111						

 ${}^{\star}\text{All}$ specifications are subject to change without notice.