Anritsu envision : ensure

Radio Communication Analyzer

MT8820C

30 MHz to 2.7 GHz (3.4 GHz to 3.8 GHz)









Unit for Basic Tx and Rx Measurements of LTE (FDD/TDD), LTE-Advanced (FDD/TDD), W-CDMA/HSPA/HSPA Evolution/DC-HSDPA, GSM/GPRS/EGPRS, CDMA2000 1X, PHS/Advanced PHS, and TD-SCDMA/HSPA Systems

Supports Multi-communication Systems

The Radio Communication Analyzer MT8820C platform covers a frequency range of 30 MHz to 2.7 GHz (3.4 GHz to 3.8 GHz: with MT8820C-018).

When the dedicated optional measurement software and hardware is installed, the major Tx and Rx characteristics of LTE (FDD/TDD), LTE-Advanced (FDD/TDD), W-CDMA/HSPA/HSPA Evolution/DC-HSDPA, GSM/GPRS/EGPRS, CDMA2000 1X, PHS/Advanced PHS, and TD-SCDMA/HSPA/HSDPA Evolution terminals can be measured using a single MT8820C unit.

Advanced Digital Signal Processing and Batch Measurement

Manufacturing and inspection test times have been dramatically cut by incorporating advanced DSP and parallel measurement technologies. Furthermore, several measurement items can be selected freely for batch measurement, and the number of measurements for each measurement item can be configured separately.

The one-touch operation supports easy and quick measurement of Tx and Rx characteristics, including transmit frequency, modulation accuracy, transmit power, spectrum emission mask, adjacent channel leakage power ratio, occupied bandwidth, and BER.

 $\mathsf{CDMA2000}^{\circledast}$ is a registered trademark of the Telecommunications Industry Association (TIA-USA).

Parallelphone Measurement

When the Parallelphone Measurement option is installed in the MT8820C main frame, two different mobile terminals can be connected and tested simultaneously with a single MT8820C using its second RF, AF, GPIB, and Ethernet port. This functionality significantly improves

manufacturing efficiency by reducing production costs (return on investment and energy saving) and space.

MT8820A/B Compatibility

All functions, performance, remote commands are backwards compatible with the MT8820A/B, so customers can easily retask control software and knowledge from the MT8820A/B.

Parallelphone[™] is a registered trademark of Anritsu Corporation.

LTE (FDD/TDD), LTE-Advanced (FDD/TDD)


LTE-Advanced FDD/TDD CA Measurement

Transmitter Measurement

The Transmit power can be measured.

Receiver Measurement

The LTE throughput can be measured by counting the number of ACK blocks from the LTE-Advanced FDD/TDD CA terminal. In addition, statistical analysis can be performed based on CQI values reported by the LTE-Advanced FDD/TDD CA terminal.



MT8820C Main frame

Example of LTE-Advanced FDD DL CA (2CC, SISO) Options Stack (LTE-Advanced FDD)

LTE FDD/TDD Measurement

3GPP-compliant measurements of Tx characteristic of 3.9G LTE FDD/TDD terminals.

Transmitter Measurement

The transmit power, frequency error, occupied bandwidth, spectrum emission mask, adjacent channel leakage power ratio, modulation accuracy, and constellation can be measured. In addition, it supports Modulation Analysis with setting of PUSCH-EVM with exclusion period.



Transmitter Measurement (EVM)

Receiver Measurement

The LTE FDD/TDD throughput can be measured by counting the number of ACK blocks from the LTE FDD/TDD terminal. And statistical analysis can be performed on CQI values reported by the LTE FDD/TDD terminal.



Receiver Measurement (LTE FDD)

- * CA: Carrier Aggregation
- * CC: Component Carrier
- * MT8820C-012, MT8820C-008 2 sets, MX882012C (13C), and MX882012C (13C)-021 required for LTE-Advanced FDD (TDD) DL CA measurements (MT8820C 1 unit).
- Refer to the MX882012C/13C/42C/43C catalog for detail.
- * For terminal connectivity, contact your Anritsu sales representative.
- ★ Requires MT8820C-008 and MX882012C (MX882013C) for the main Tx and Rx characteristics of LTE FDD/TDD terminal with Call Processing function.
- Requires MX882042C (MX882043C) for the main Tx characteristics of LTE FDD/TDD terminal without Call Processing function.
 MX882042C (MX882043C) is non-Call Processing product.
 Refer to the MX882012C/13C/42C/43C catalog for detail.
- * For terminal connectivity, contact your Anritsu sales representative.

W-CDMA/HSPA/HSPA Evolution/DC-HSDPA

W-CDMA Measurement

3GPP-compliant measurements of Tx and Rx characteristics of 3G W-CDMA terminals.

Transmitter Measurement

The transmit power, frequency error, occupied bandwidth, spectrum emission mask, adjacent channel leakage power ratio, modulation accuracy, and peak code domain error can be measured.



Transmitter Measurement

HSPA Measurement

3GPP-compliant measurement of Tx and Rx characteristics of 3.5G HSPA (HSDPA/HSUPA) terminals is supported.

HSDPA Measurement

HSDPA call-processing functions, including Tx/Rx items, such as transmit power, spectrum emission mask, and adjacent channel leakage power ratio of the HS-DPCCH transmission slot are measured.

At measurement in the time domain, the power step at the HS-DPCCH slot boundary, modulation, and code domain power are measured. Moreover, HSDPA throughput with 64QAM can be measured by counting the number of ACK blocks from the terminal.



HS-DPCCH Measurement

Receiver Measurement

The Bit Error Rate (BER) can be measured using the 3GPP-compliant loopback test mode. In addition, feeding the demodulated data and clock signals from the W-CDMA terminal directly to the MT8820C supports bit error rate measurement. Both PN9 and PN15 can be set as the downlink RF signal data pattern.



BER

HSUPA Measurement

HSUPA call-processing functions, including Tx/Rx items, such as transmit power, spectrum emission mask, and adjacent channel leakage power ratio at HS-DPCCH and E-DCH transmission are measured.

Moreover, E-DCH throughput is calculated from the E-TFCI notification from the HSUPA terminals. In addition, the E-TFCI statistics (average, median, maximum and minimum) are displayed.



Transmitter Measurement

- * MT8820C-001, MX882000C, MX882000C-011, and MX882050C required for HSDPA measurements
- MT8820C-001, MX882000C, MX882000C-011, MX882000C-021, and MX882050C required for HSUPA measurements

★ Requires MT8820C-001, MX882000C, and MX88205xC

W-CDMA/HSPA/HSPA Evolution/DC-HSDPA

HSPA Evolution Measurement

3GPP-compliant measurements of Tx and Rx characteristics, throughput and CQI of enhanced 3.5G HSPA Evolution terminals. FRC H-Set 8 (64QAM) and HS-DSCH Category 14 (21 Mbps class) test signals can be transmitted for HSPA Evolution throughput measurements.

Transmitter Measurement

At measurement in the time domain, mobile terminal relative code domain power accuracy for HS-DPCCH and E-DCH with 16QAM are measured.

ipe Domain Measurem	ent) Output		op Mode 1			Phone-1 #-COMA
Paranetar	Time Dor		Point L	it.		
30			UE Power	: -11	L 3 dBm	Point List
HS-DPCO	(Modulation	Analysis)	(Internal	Trigger)	-	EVH
						and Phase Disc
-9.0 cfm Judgme						Printed Dita
248/div)						COP
						Ratio
						1.000
and the first of the second of	now work	Applyingent	where by a price	MM		
					- marine	
						-
relative code d	onain powe	r ratio :	in d8:			
			E-OPCCH	E-OPOCH1	E-OPOCH2	
1 -9.77	-14.18	-3.74	-3.74	-19.41	-54.28	-
3 -9.77	-14,19	-0.80	-8.80	-19.25	-4.60 -E4 97	
-0.11	-14-10		-0,16	-10.20	-04.02	

Code Domain Power

Receiver Measurement

The HSDPA throughput with 64QAM can be measured by counting the number of ACK blocks from the terminal.



Throughput

DC-HSDPA Measurement

Measurement of key Rx characteristics, throughput and CQI is supported for 3GPP-compliant DC-HSDPA terminals.

Receiver Measurement

DC-HSDPA call processing can be measured using the two RF ports of the MT8820C. Moreover, the number of ACK blocks sent from the mobile terminal can be counted and two-cell throughput can be measured. Measurement of the highest throughput (42 Mbps) in HS-DSCH category 24 is supported.



Throughput



CQI



MT8820C Connection Example

- MT8820C-012, MT8820C-001 2 sets, MX882000C, MX882000C-011, MX882000C-021, MX882000C-031, MX882000C-032, MX882050C, and MX882010C required for DC-HSDPA measurements (MT8820C 1 unit)
- ★ Requires MT8820C-001, MX882000C, MX882000C-011, MX882000C-021, MX882000C-031, and MX882050C
- * For terminal connectivity, contact your Anritsu sales representative.

GSM/GPRS/EGPRS

GSM/GPRS Measurement

Measures Tx and Rx characteristics of GSM/GPRS terminals — world's most common digital mobile standard.

Transmitter Measurement

At GSM/GPRS measurement, the transmit frequency, phase error (RMS and peak), transmit power, power vs. time (template mask), and output RF spectrum can be measured.

Fundamental Measureme	nt> Dutput Mai	Communica			Phone-1
Paranetar	Fundamental		eport	-	
300		MS Po	wer :	24.54 dBa	Fundamental
ower vs Tine View			as Count		
	Avg.	Max	Min		A Power B Heacureeen
	-15.02	-70,83	\$4.81 dB		Teasureter
	-74,08	-68.35	-89.05 d6		F Feature
	-72.33	-63.83	-87.01 dB		G Time
	-47.50	-46.84	48.10 48		1100
	-6.24	+6.22	+6.26 (6		Contraction of
	-0.20	-0.28	-0.28 d8		A Template
					<u> </u>
	0.00	0.00	-0.02 (6		The second second
	-4.17	-4.15	-4.18 dB		A Hodulation
	-24.01	-23.83	24.16 dB		Anatysis
	-72.56	-67,94	-95.24 dB		T
	-72.29	-67.69	-85.26 dB		A DEFS
	-73.41	-67.69	-83.98 dB		B Hookilation
-28.0 us -23.0	as -18.0 us	-10.0 us	-5.0 US	0.0 us	A DVS
					G Seitching
542 8 us 547 8 1	rs 552.8 us	560.8 us	565.8 us	570 3 us	-
Template On80ff					
Template 100					1121

Power vs. Time (GSM)

Receiver Measurement

The uplink RF signal, which is looped back from GSM terminal, is demodulated by controlling the GSM terminal in the loopback condition to measure the frame error, bit error, and CRC error rates. And FAST BER measurement is supported.

The block error rate can be measured with the BLER and Test Mode B connection by controlling the GPRS terminal in the loopback condition.

The above receiver measurements can be performed in parallel with transmitter measurements.



BER (GSM)

EGPRS Measurement

Measures Tx and Rx characteristics of enhanced GPRS system (EGPRS) terminals.

Transmitter Measurement

At EGPRS measurement, the transmit frequency, EVM (RMS and peak), origin offset, transmit power, power vs. time (template mask), and output RF spectrum can be measured.



Burst Waveform Display (8PSK)

Receiver Measurement

The uplink RF signal, which is looped back from EGPRS terminal, is demodulated by controlling the EGPRS terminal in the loopback condition to measure the block error or bit error. The above receiver measurements can be performed in parallel with transmitter measurements.



BER (SRB Loopback)

* Requires MT8820C-002 and MX882001C

Supports Multi-communication Systems

CDMA2000 1X

CDMA2000 1X Measurement

3GPP2-compliant measurements of Tx and Rx characteristics of 3G CDMA2000 1X terminals.

Transmitter Measurement

The transmit power, modulation analysis, occupied bandwidth, code domain power, spurious emission, and access probe power can be measured.

COMA2000 17 1	Bod	MS Power :-21.4 dBm	Fundarenta
odulation Analysis	Avg. 915.950000 Her	(Heas, Count 1/ 1)	- A Hodulation G Analysis
		Min: 0.0002 kHz 0.00 post	
ino Fise Error	0.99625 0.99625 0.18		
EM Daak Vactor Ernon Magaitude Ernon Drigin Offsat	6.12 6.11 14.82 14.82 2.04 2.04 4.98 4.98 -54.38 -54.38	14.82 I 2.04 dag(res)	

Modulation Analysis

TD-SCDMA/HSPA

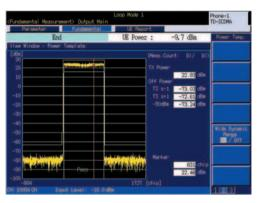
TD-SCDMA Measurement

3GPP-compliant measurements of the main Tx and Rx characteristics of 3G TD-SCDMA (1.28 Mcps TDD) and 3.5G HSDPA/ HSUPA mobile terminals is supported.

Transmitter and Receiver Measurement

3GPP-compliant measurement of TD-SCDMA with call-processing functions, including Tx/Rx items such as transmit power, power template, frequency error, occupied bandwidth, spectrum emission mask, adjacent channel leakage power ratio, modulation accuracy, peak code domain error, open loop power control, closed loop power control, out-of-sync handling, BER, and BLER, is supported.

In addition, one-touch setting of main Tx/Rx test items and closed loop power control offer easy configuration of automated 3GPPcompliant test systems.



Power Template

TD-SCDMA HSDPA Measurement

3GPP-compliant Throughput, and CQI measurements of TD-SCDMA HSDPA terminals are supported. The signals for Throughput measurement include RMC signals for all TD-SCDMA HS-DSCH categories as well as maximum category-15 data rates (2.8 Mbps).

TD-SCDMA HSUPA Measurement

3GPP-compliant Tx measurement and Performance test of TD-SCDMA HSUPA with call-processing are measured. The signals for Tx measurement include HSUPA RMC category 1 to 6 (2.23 Mbps UE class) terminals can be transmitted. And, HSUPA performance measurement is calculated the information about bit rate by detecting E-DCH TB (Transport Block size). Index include E-UCCH sent from the mobile terminal to MT8820C.



* Requires MT8820C-001, MT8820C-007, and MX882007C for TD-SCDMA measurements. Requires MT8820C-001, MT8820C-007, MX882007C, and MX882007C-011

for TD-SCDMA HSDPA measurements. Requires MT8820C-001, MT8820C-007, MX882007C, MX882007C-011, and MX882007C-021 for TD-SCDMA HSUPA measurements.

* For terminal connectivity, contact your Anritsu sales representative.

Receiver Measurement

The Frame Error Rate (FER) and Pass/Fail evaluation can be performed in SO2, SO9, SO55 and SO32 (TDSO) to display the FER. error frame count, Tx frame count, confidence level, and Pass/Fail results.



FER

www.valuetronics.com

* Requires MT8820C-003 and MX882002C

PHS/Advanced PHS

PHS/Advanced PHS Measurement

Measures Tx and Rx characteristics of PHS terminals/Advanced PHS terminals and base stations in compliance with ARIB RCR-STD-28 edition 5.0 supporting $\pi/4DQPSK$, 8PSK, and 16QAM modulation methods.

Transmitter Measurement

The transmit frequency, modulation accuracy, transmit power, transmission rate, occupied bandwidth, adjacent channel leakage power of PHS terminals/Advanced PHS terminals and base stations are measured simultaneously.

(Fundamental Measureme	0 nt> Output Main	ff	Phone-1 PHS
Paranoter	Fundationstal	PS Report	to real
80)		PS Power :-21.78	dBa Fundamental
Adjacent Channel Power			0/ 10) 🖬 🖠 Nide
	Avg. Max	Min.	A Dynamic B Farge
	-60.80 +60		a recen
	6.037 6.1		Prese
	-55.73 -55		B Massurerient
	19.389 23.4		
	-55.46 -54	.57 -56.02 dB	Modulation
		155 18.766 pW	- 6 Analysis
	-60.71 -59		1 11
	0.104 1.4	61 0.100 DV	Rate
Common Ranameter Item	List Standard		R Possurement
			Convoled
			Bandwidth
			Adjacent Channel
	0. 22		C Poeer
	Circle Co.		Bit
	-20.0 dBn -55.0 dBn		And a second s
Output Level External Loss 0n/0ff	044		Rate Rate
	0.00 48		

Adjacent Channel Power

Receiver Measurement

The bit error rate can be measured on receipt of demodulation data and clocks output from a terminal/base station by controlling the terminal/base station with an external PC. This measurement can be performed in parallel with transmitter measurements.



BER (8PSK)

* Requires MT8820C-002 and MX882005C for PHS measurements. Requires MT8820C-002, MX882005C, and MX882005C-011 for Advanced PHS measurements.

Refer to the MX882005C catalog for details.


Real-time Voice Encoding and Decoding

Voice tests with a handset are supported by the real-time voice encoding and decoding function of the W-CDMA (GSM, CDMA2000 1X, TD-SCDMA) Measurement Software.

In addition, the call Tx and Rx audio can be measured using the audio measurement function.

End-to-End Communications Test

This supports the end-to-end communications test between an Anritsu handset (A0058A/A0013) connected to the RJ11 connector on the MT8820C and a mobile terminal.

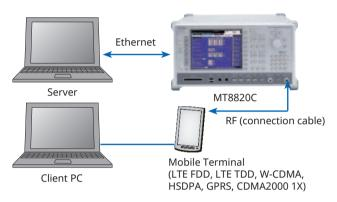


Packet Communication Data Transfer Test

End-to-End Data Transfer Test

Using the External Packet Data Software option supports end-toend data transfer between a mobile terminal (W-CDMA, HSDPA, GPRS, CDMA2000 1X) and an application server connected to the MT8820C, or a PC client connected to the terminal, and various application tests.

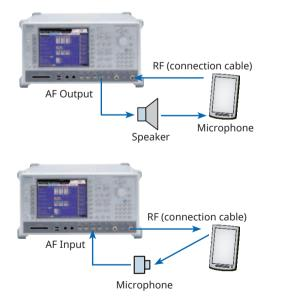
The IP data transfer software option supports end-to-end data transfer with an LTE FDD/TDD terminal.



Sample MT8820C connection

Audio Transmitter and Receiver Measurement

The tone signal from the MT8820C AF Output connector is supplied to the microphone of the mobile terminal and the audio transmitter characteristics of the mobile terminal can be measured using the MT8820C to demodulate the uplink RF signal and measure the level, frequency, and distortion of the demodulated tone signal.



* Requires MT8820C-011, MX882000C-001, MX882001C-001, MX882002C-001

Audio Transmitter and Receiver Measurement does not support CDMA2000 1X

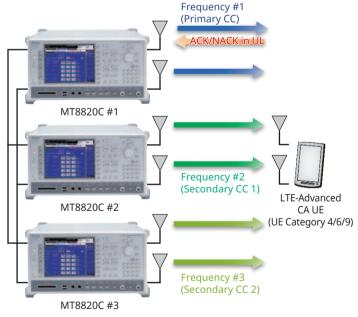
Refer to the MX882000C, MX882001C, MX882002C and MX882007C catalog

* Audio Transmitter and Receiver Measurement supports W-CDMA, GSM,

LTE-Advanced FDD/TDD DL CA plus MIMO

Receiver Measurement

With three MT8820Cs, Capable of throughput testing of DL CA 3CCs 2×2 MIMO PHY layer.



Sample MT8820C connection

- Packet Communication Data Transfer Test requires either MX882012C-006 (MX882013C-006), MX882050C-002, MX882050-011, MX882050C-002, MX882001C-002, or MX882002C-002
- * MIMO Test requires MT8820C 3 set of LTE FDD (TDD) Configuration. MT8820C #1 requires MT8820C-012, MT8820C-008, MX882012C (13C), MX882012C (13C)-011, MX882012C (13C)-021 and MX882012C (13C)-031. MT8820C #2 and #3 require MT8820C-012, MT8820C-008, MX882012C (13C), MX882012C (13C)-011.

Refer to the MX882012C/13C/42C/43C, MX882000C, MX882001C or MX882002C catalog for details.

www.valuetronics.com

or MX882007C-001

TD-SCDMA

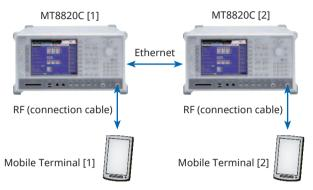
for details.

Video Phone Test


End-to-End Video Phone Test

The MT8820C supports two-ways tests between W-CDMA (TD-SCDMA) terminals with video functions via the MT8820C Ethernet port.

Two-way video phone tests require either two MT8820C units or one unit with the Parallelphone option.



Sample MT8820C connection: when MT8820C is two sets



Sample MT8820C connection: when MT8820C is one set (Parallelphone measurement correspondence)

* Requires MX88205xC-003 or MX882007C-003


Refer to the MX882000C and MX882007C catalog for details.

Higher Productivity

High Production Efficiency and Smaller Equipment Footprint using Parallelphone Measurement

Simultaneous Measurement of Two Mobile Terminals

Installing the Parallelphone Measurement option supports simultaneous measurement of two terminals using the second RF, AF, GPIB, or Ethernet port of a single MT8820C unit.



Case of GSM Parallel Phone Measurements

Model	Name	Required number
MT8820C	Radio Communication Analyzer	1
MT8820C-002	TDMA Measurement Hardware	2
MT8820C-012	Parallel Phone Measurement Hardware	1
MX882001C	GSM Measurement Software	1
MX882010C	Parallel Phone Measurement Software	1

Parallel Phone Measurement Software MX882010C Specifications

Main2 Input/Output Aux2 Output	Identical to Main1 Input/Output and Aux1 Output specified by the MT8820C and the measurement software installed in the MT8820C.
AF2 Input/Output	Identical to AF1 Input and Output specified by the measurement software. These are enabled only when the MT8820C-011 Audio Board is installed.

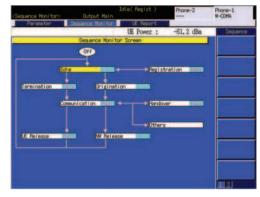
* The Parallel Phone Measurement Hardware MT8820C-012 requires the Parallel Phone Measurement Software MX882010C as well as installation of the required measurement software and two measurement hardware units.

Call Processing Test

Call Processing

Connection Test

Various connection tests, such as registration, origination, termination, handover, terminal disconnect, and network disconnect, can be tested using the call processing functionality. Moreover, voice from the mobile terminal can be echoed back while calling to test simple voice communications.



Sequence Monitor (W-CDMA)

Mobile Terminal Report Monitor


The mobile terminal status can be displayed as a periodic report sent by the mobile terminal to the MT8820C. The downlink RF signal level at the mobile receiver can be checked with the Rx level reported from the mobile terminal.

undamental M	asurement) Ou		ommunication	Phor	e-2	Phone-1 GSM
Parapeter		mental	MS Report			- Contra
	80		MS Power :	24.6	2 dBm	HS Report
Broont						1
						G Report
DAST DAET	01011252561		RALEV : 50 (RADUAL : 10 (-61 to -8		
R Phone No		4444	tenter - 10 c			
		Cell				
						1
		bit 3:				
	10					
			-			
			1 1 1 1 1 1 1 1 1 1 1 1 1 1 1 1 1 1 1	1 E S		
						COLOR.

Mobile Terminal Report Monitor (GSM)

Radio Communication Analyzer MT8820C Panel Layout

Front Panel



Power Switch Switches mode between power-on and standby

- 2 Copy Key
- Copies screen
 Copies Screen

Switches remote control to manual control

- 4 Remote Lamp Lit while in remote control mode
- 5 Preset Key Starts initializing
- **6** User function keys

Execute user menu contents displayed in the left most area of the screen, when the common window is enabled

- Function Key Executes function menu displayed on right of screen
- 8 Functions Displays function menu on screen
- 9 Screen Switch Key Switches screen
- Screen Control
 Switches display window for manual operation
- 1 Measure

Starts and stops measurement

Channel/Level Sets channel, frequency, and level

- Sets channel, frequency, and is
- 1 Call
 - Connects and disconnects call
- Utility Saves and recalls parameters, and displays configuration
- Cursor/Data Entry Moves cursor and sets parameters
- **Page Switch Key** Switches function menu displayed on right of screen
- Main Input/Output Connector
 Outputs RF signal for RF testing mobile terminal (N-type connector)
- AUX Output Connector Outputs RF signal for RF testing mobile terminal (SMA connector)
- AF Input/Output Connector
 For audio measurement
- 20 Handset Connector


For testing end-to-end voice communication between MT8820C and mobile terminal using an Anritsu handset (A0058A/A0013)

21 Memory Card Slot

For saving/recalling measurement parameters and update software to/from PCMCIA-compliant PC-cardtype memory card (Type II)

Radio Communication Analyzer MT8820C Panel Layout

Rear Panel



29 GPIB Connector For remote control of MT8820C

1000Base-T/100Base-TX/10Base-T port Interface for packet and LTE communication tests (for LTE) (enabled when LTE measurement hardware installed in MT8820C)

29 Trigger Output Connector

Outputs event-timing signal to external equipment (BNC connector)

Trigger Input Connector

Inputs trigger signal from external equipment to measure uplink signal from mobile equipment by synchronizing (BNC connector)

20 100Base-TX/10Base-T Port

RJ-45 connector for the remote control via Ethernet (100Base-TX/10Base-T)

10Base-T Port Interface for packet and W-CDMA video communication test

- **RS-232C Port** Interface for packet communication test
- Frequency Adjust Adjusts frequency of internal reference oscillator
- Call Processing Input/Output Port Interface for BER measurement and synchronization
- Reference Signal Output Connector Outputs 10-MHz reference signal of MT8820C (BNC connector)
- Reference Signal Input Connector Inputs 10/13-MHz reference signal (BNC connector)

★ Typical values are only for reference and are not guaranteed specifications.

	Frequency range: 30 MHz to 2.7 GHz 3.4 GHz to 3.8 GHz (with MT8820C-018)
General	$\begin{aligned} \text{Max. input level: +35 dBm (Main)} \\ \text{Main I/O} \\ \text{Impedance: 50 } \Omega \\ \text{VSWR: $\left{sl.2}(<1.6 \ext{ GHz}), $\left{sl.2}(1.6 \ext{ GHz} to 2.2 \ext{ GHz}), $\left{sl.2}(-2 \ext{ GHz})} \\ \text{Connector: N type} \\ \text{AUX output} \\ \text{Impedance: 50 } \Omega \\ \text{VSWR: $\left{sl.3}(SG Output level: $\left{sl.2}(-10 \ext{ dBm}))} \\ \text{Connector: SMA type} \\ \text{Reference oscillator} \\ \text{Frequency: 10 MHz} \\ \text{Level: TTL} \\ \text{Startup characteristics: $\left{sl.2}(+10^{-9})$ (10 min after startup referenced to frequency 24 h after startup)} \\ \text{Aging rate: $\left{sl.2}(+2) 10^{-9}/\day, $\left{sl.1}(+1) 0^{-7}/\year (referenced to frequency 24 h after startup)} \\ \text{Temperature characteristics: $\left{sl.2}(+5) 10^{-8} (10^{-9}) 0^{-9} (10$
RF Signal Generator	Frequency Frequency range: 30 MHz to 2.7 GHz (setting range: 400 kHz to 2.7 GHz) 3.4 GHz to 3.8 GHz (with MT8820C-018) Setting resolution: 1 Hz Accuracy: Due to reference oscillator accuracy Output level Level range: -140 to -10 dBm (Main), -130 to 0 dBm (AUX) Resolution: 0.1 dB Accuracy: Main: ±1.0 dB, ±0.7 dB typ. (Output frequency: ≥50 MHz), ±1.5 dB (Output frequency: <50 MHz)
Others	Display Color 8.4-inch TFT LCD, 640 × 480 dots External control GPIB: Control from external host with main unit as device (excluding some functions such as power-on), No external device control Interface functions: SH1, AH1, T6, L4, SR1, RL1, PP0, DC1, DT1, C0, E2 Ethernet (100Base-TX/10Base-T): Controlled by an external controller, assuming the MT8820C as a device (except some functions such as power switch etc.). No controller function
Power Supply	100 V(ac) to 120 V(ac)/200 V(ac) to 240 V(ac) (250 V max.), 50 Hz/60 Hz, ≤750 VA (with all Options)
Dimensions and Mass	426 (W) × 221.5 (H) × 498 (D) mm (excluding projections), ≤30 kg (with all Options)
Environmental Conditions	Operating temperature and humidity: 0° to +50°C, ≤95% (no condensation) Storage temperature and humidity: -20° to +60°C, ≤95% (no condensation) EMC EN61326-1, EN61000-3-2 LVD EN61010-1

Radio Communication Analyzer MT8820C Ordering Information

Please specify the model/order number, name and quantity when ordering. The names listed in the chart below are Order Names. The actual name of the item may differ from the Order Name.

Model/Order No.	
MT8820C	Main frame Radio Communication Analyzer
	Standard accessories
	Power Cord: 1 pc
	CF Card: 1 pc
W3320AE	PC Card Adapter (For CF card): 1 pc MT8820C Operation Manual (CD-ROM): 1 pc
VV332UAE	Options
MT8820C-017	Extended RF Hardware*1
MT8820C-001	W-CDMA Measurement Hardware
MT8820C-002	TDMA Measurement Hardware
MT8820C-003	CDMA2000 Measurement Hardware
MT8820C-007	TD-SCDMA Measurement Hardware
MT8820C-008 MT8820C-011	LTE Measurement Hardware Audio Board
MT8820C-012	Parallel Phone Measurement Hardware
MT8820C-018	Extended RF 3.4 GHz to 3.8 GHz
	(requires MT8820C-017, MT8820C-119, or MT8820C-120)
MT8820C-043	CDMA2000 Time Offset CAL for GPS SG
	(requires MT8820C-003 and MX882002C)
MT8820C-101	W-CDMA Measurement Hardware Retrofit
MT8820C-102	TDMA Measurement Hardware Retrofit
MT8820C-103	CDMA2000 Measurement Hardware Retrofit
MT8820C-107 MT8820C-108	TD-SCDMA Measurement Hardware Retrofit LTE Measurement Hardware Retrofit
MT8820C-108	Audio Board Retrofit
MT8820C-112	Parallel Phone Measurement Hardware Retrofit
MT8820C-119	Extended RF Hardware for SPM Retrofit
MT8820C-120	Extended RF Hardware for PPM Retrofit
MT8820C-143	CDMA2000 Time Offset CAL for GPS SG Retrofit
MT00006 477	(requires MT8820C-003 and MX882002C)
MT8820C-177	TD-SCDMA Measurement Retrofit (requires MT8820C-001)
MX882000C	Software options W-CDMA Measurement Software
1170020000	(requires MT8820C-001 and MX88205xC)
MX882000C-001	W-CDMA Voice Codec (requires MT8820C-011 and MX882000C
MX882000C-011	HSDPA Measurement Software
N/2000000 040	(requires MT8820C-001, MX882000C, and MX882050C)
MX882000C-013	HSDPA High Data Rate (requires MT8820C-001, MX882000C, MX882000C-011, and MX882050C)
MX882000C-021	HSUPA Measurement Software (requires MT8820C-001,
117100200000 021	MX882000C, MX882000C-011, and MX882050C)
MX882000C-031	HSPA Evolution Measurement Software*2
	(requires MT8820C-001, MX882000C, MX882000C-011,
	MX882000C-021, and MX882050C)
MX882000C-032	DC-HSDPA Measurement Software* ^{2, *3}
	(requires MT8820C-001 (2 sets), MT8820C-012, MX882000C, MX882000C-011, MX882000C-021,
	MX882000C-031, MX882010C, and MX882050C)
MX882000C-033	DC-HSUPA Measurement Software* ^{2, *4}
	(requires MT8820C-001 (2 sets), MT8820C-012, MX882000C,
	MX882000C-011, MX882000C-021, MX882000C-031,
MV0020005 02 -	MX882000C-032, MX882010C, MX882050C)
MX882000C-034	4C-HSDPA Measurement Software* ^{2, *4}
	(requires MT8820C-001 (2 sets), MT8820C-012, MX882000C, MX882000C-011, MX882000C-021, MX882000C-031,
	MX882000C-032, MX882010C, MX882050C)
MX882001C	GSM Measurement Software (requires MT8820C-002)
MX882001C-001	GSM Voice Codec (requires MT8820C-011 and MX882001C
MX882001C-002	GSM External Packet Data (requires MX882001C)
MX882001C-011	EGPRS Measurement Software (requires MX882001C)
MX882001C-041 MX882002C	GSM High-speed Adjustment (requires MX882001C) CDMA2000 Measurement Software (requires MT8820C-003
MX882002C	CDMA2000 Measurement Software (requires M18820C-003 CDMA2000 Voice Codec (requires MT8820C-011 and MX882002C)
MX882002C-001	CDMA2000 External Packet Data (requires MX882002C)
MX882005C	PHS Measurement Software (requires MT8820C-002)
MX882005C-011	Advanced PHS Measurement Software (requires MX882005C)
MX882007C	TD-SCDMA Measurement Software
	(requires MT8820C-001 and MT8820C-007)
MX882007C-001	TD-SCDMA Voice Codec (requires MT8820C-011 and MX882007C
MX882007C-003 MX882007C-011	TD-SCDMA Video Phone Test (requires MX882007C) TD-SCDMA HSDPA Measurement Software* ²
WI/1002007C-011	(requires MT8820C-001, MT8820C-007, and MX882007C)
MX882007C-012	TD-SCDMA HSDPA Evolution Measurement Software* ² (requires
MX882007C-012	TD-SCDMA HSDPA Evolution Measurement Software*2 (requires MT8820C-001, MT8820C-007, MX882007C, MX882007C-011)
MX882007C-012 MX882007C-021	TD-SCDMA HSDPA Evolution Measurement Software* ² (requires MT8820C-001, MT8820C-007, MX882007C, MX882007C-011) TD-SCDMA HSUPA Measurement Software* ² (requires MT8820C-001, MT8820C-007, MX882007C, MX882007C-011)

Model/Order No.	Name
MX882010C	Parallel Phone Measurement Software*5 [requires MT8820C-012, the two same measurement
MX882012C	hardware (2 board/set) and one measurement software] LTE FDD Measurement Software*2 (requires MT8820C-008
MX882012C-006	LTE FDD IP Data Transfer* ² (requires MX882012C)
MX882012C-000	LTE FDD 1/ Data Hansier (requires MX882012C)
101/0020120 011	(requires MT8820C-012 and MX882012C)
MX882012C-016	LTE FDD CS Fallback to W-CDMA/GSM*7 (requires MX882012C)
MX882012C-017	LTE FDD CS Fallback to CDMA2000*7 (requires MX882012C
MX882012C-021	LTE-Advanced FDD DL CA Measurement Software* ^{2, *8}
	(requires MT8820C-008 (2 sets), MT8820C-012,
MX992012C 026	MX882010C, and MX882012C) LTE-Advanced FDD DL CA IP Data Transfer* ⁹
MX882012C-026	(requires MT8820C-008 (2 sets), MT8820C-012, MX882010C,
	MX882012C, MX882012C-006, MX882012C-021)
MX882012C-031	LTE-Advanced FDD DL CA 3CCs Measurement Software* ^{2, *10}
	(requires MT8820C 2 sets.
	One is required MT8820C-008 (2 sets), MT8820C-012,
	MX882010C, MX882012C and MX882012C-021.
MV002012C	The other is required MT8820C-008, MX882012C.)
MX882013C MX882013C-006	LTE TDD Measurement Software* ² (requires MT8820C-008 LTE TDD IP Data Transfer* ² (requires MX882013C)
MX882013C-000	LTE TDD 2×2 MIMO DL* ^{2, *6}
1170020130 011	(requires MT8820C-012 and MX882013C)
MX882013C-016	LTE TDD CS Fallback to W-CDMA/GSM*11 (requires MX882013C
MX882013C-017	LTE FDD CS Fallback to CDMA2000*7 (requires MX882013C
MX882013C-018	LTE TDD CS Fallback to TD-SCDMA/GSM*11 (requires MX882013C
MX882013C-021	LTE-Advanced TDD DL CA Measurement Software* ^{2, *8}
	(requires MT8820C-008 (2 sets), MT8820C-012, MX882010C, and MX882013C)
MX882013C-026	LTE-Advanced TDD DL CA IP Data Transfer*9
11110020130 020	(requires MT8820C-008 (2 sets), MT8820C-012, MX882010C,
	MX882013C, MX882013C-006, MX882013C-021)
MX882013C-031	LTE-Advanced TDD DL CA 3CCs Measurement Software* ^{2, *10}
	(requires MT8820C 2 sets.
	One is required MT8820C-008 (2 sets), MT8820C-012,
	MX882010C, MX882013C, MX882013C-021. The other is required MT8820C-008, MX882013C.)
MX882032C	CDMA2000 Measurement Software Lite* ²
MX882036C	1xEV-DO Measurement Software Lite*2
MX882036C-011	1xEV-DO Rev. A Measurement Software*2
MX882042C	LTE FDD Measurement Software Lite*2
MX882043C MX882050C	LTE TDD Measurement Software Lite*2
MX882050C-002	W-CDMA Call Processing Software*2,*12 (requires MX882000C) W-CDMA External Packet Data*2 (requires MX882050C)
MX882050C-002	W-CDMA External racket bata (requires MX882050C) W-CDMA Video Phone Test* ² (requires MX882050C)
MX882050C-007	W-CDMA Band XII, XIII, XIV, XIX, XX, XXI*2,*13 (requires MX882050C)
MX882050C-008	W-CDMA Band XI* ² (requires MX882050C)
MX882050C-009	W-CDMA Band IX* ² (requires MX882050C)
MX882050C-011	HSDPA External Packet Data*2 (requires MX882000C-011)
MX882051C	W-CDMA Call Processing Software*2 (requires MX882000C) W-CDMA External Packet Data*2 (requires MX882051C)
MX882051C-002 MX882051C-003	W-CDMA External Packet Data** (requires MX882051C) W-CDMA Video Phone Test*2 (requires MX882051C)
MX882070C	W-CDMA Ciphering Software* ² (requires MX882050C)
MX882071C	W-CDMA Ciphering Software* ² (requires MX882051C)
	Warranty
MT8820C-ES210	2 years Extended Warranty Service
MT8820C-ES310	3 years Extended Warranty Service
MT8820C-ES510	5 years Extended Warranty Service
DOODED	Application parts
P0035B P0035B7	W-CDMA/GSM Test USIM W-CDMA/GSM Test USIM* ¹⁴
P0035B7 P0135A6	Anritsu Test UICC GA (Nano UICC size)*15
P0135A0	Anritsu Test UICC GA (Micro UICC size)*15
P0250A6	Anritsu Test UICC GT (Nano UICC size)*15
P0250A7	Anritsu Test UICC GT (Micro UICC size)*15
P0260A6	Anritsu Test UICC GM (Nano UICC size)*15
P0260A7	Anritsu Test UICC GM (Micro UICC size)*15
P0135B6	Anritsu Test UICC GA (Nano UICC size)* ¹⁵
P0135B7	Anritsu Test UICC GA (Micro UICC size)* ¹⁵ Anritsu Test UICC GT (Nano UICC size)* ¹⁵
P0250B6	
	Anritsu Test UICC GT (Micro UICC size)* ¹⁵ Anritsu Test UICC GM (Nano UICC size)* ¹⁵
P0250B6 P0250B7	Anritsu Test UICC GT (Micro UICC size)*15

Model/Order No.	Name
J1195A	PP2S Output Cable
J1249	CDMA2000 Cable
J1267	[D-Sub (15 pin, P-type) · D-Sub (15 pin, P-type), used in combination with J1267 (sold separately)]* ¹⁶ CDMA2000 Cross Cable
	[D-Sub (9 pin, P-type) · D-Sub (9 pin, P-type), reverse cable used in combination with J1249 (sold separately)]
J1606A	Cable* ¹⁶
J0576B	Coaxial Cord, 1 m (N-P · 5D-2W · N-P)
J0576D	Coaxial Cord, 2 m (N-P · 5D-2W · N-P)
J0127A	Coaxial Cord, 1 m (BNC-P · RG58A/U · BNC-P)
J0127C	Coaxial Cord, 0.5 m (BNC-P · RG58A/U · BNC-P)
J0007	GPIB Cable, 1 m
J0008	GPIB Cable, 2 m
MN8110B	I/O Adapter (for call processing I/O)
B0332	Joint Plate (4 pcs/set)
B0643A	Rack Mount Kit (MT8820C)
B0499	Carrying Case (Hard type) (with protective cover and casters)
B0499B	Carrying Case (Hard type) (with protective cover, without casters)

+1:MT8820C-017 has been a standard option that MT8820C are shipped with until July 2012 (Simultaneous order is required MT8820C and MT8820C-017).

+2:For terminal connectivity, contact your Anritsu sales representative.

+3:MX882000C-032 is required a Parallelphone measurement configuration of W-CDMA HSPA Evolution.
 For use MT8820C 2 units, contact your Anritsu sales representative.
 *4:MX882000C-033 (034) is required W-CDMA DC-HSDPA configuration.

+5:The following measurement hardware supports the Parallelphone measurement option:MT8820C-001, MT8820C-002, MT8820C-003, MT8820C-007, MT8820C-008. All the measurement hardware can be installed simultaneously.

*6:MX882012C-011 is required MT8820C-012.

+7:The MX882012C-016 (017) LTE FDD CS Fallback to W-CDMA/GSM (CDMA2000) requires a separate MT8820C with the W-CDMA/GSM (CDMA2000) configuration. Contact your Anritsu sales representative for the CS Fallback function test configuration.

*8:MX882012C (12C)-021 is required a Parallelphone measurement configuration of LTE FDD (TDD)

For Use MT8820C 2 units, contact your Anritsu sales representative. +9:MX882012C (13C)-026 function test is required external server PCs (2 sets).

 *10:000 LTE 2×2 MIMO DL CA IP Data Transfer (2CCs, 2Layer) is required MT8820C LTE 2×2 MIMO DL configuration (2 sets) and external server PCs (2 sets).
 *10:One is required LTE FDD (TDD) ParallelPhone Configuration. The other is required LTE FDD Single Phone Configuration. For use MT8820C 3 units, contact your Anritsu sales representative. A synchronized cable is required too.

+11:The MX882013C-016 (018) LTE TDD CS Fallback to W-CDMA/GSM (TD-SCDMA/ GSM) requires a separate MT8820C with the W-CDMA/GSM (TD-SCDMA/GSM) configuration. Contact your Anritsu sales representative for the CS Fallback function test configuration.

*12:These options preinstall the integrity protection function.*13:These options preinstall the integrity protection function.*13:MX882050C-007 supports W-CDMA Band 12, 13, 14, 19, 20, 21.*14:The P0035B7 MicroSIM is a cut-down P0035B W-CDMA/GSM Test USIM. The P0035B7 Test USIM is a microSIM. It CANNOT be used in a normal size USIM card slot. A commercial SIM adapter CANNOT be used with the P0035B7. If used, it may jam and break in the terminal.

+15:Refer to the P0135Ax/P0250Ax/P0260Ax leaflet for details.

+16:J1267 (J1606A) cable can use for LTE-Advanced DLCA synchronized cable. Contact your Anritsu sales representative for details.

Parallelphone[™] is a registered trademark of Anritsu Corporation. CF[®] card is a registered trademark of SanDisk Corporation in the United States and is licensed to CFA (Compact Flash Association).

Ancitsu envision : ensure

• United States

Anritsu Company 1155 East Collins Blvd., Suite 100, Richardson, TX 75081, U.S.A. Toll Free: 1-800-267-4878 Phone: +1-972-644-1777 Fax: +1-972-671-1877

• Canada Anritsu Electronics Ltd. 700 Silver Seven Road, Suite 120, Kanata, Ontario K2V 1C3, Canada Phone: +1-613-591-2003 Fax: +1-613-591-1006

 Brazil Anritsu Eletrônica Ltda. Praça Amadeu Amaral, 27 - 1 Andar 01327-010 - Bela Vista - São Paulo - SP - Brazil Phone: +55-11-3283-2511 Fax: +55-11-3288-6940

 Mexico Anritsu Company, S.A. de C.V. Av. Ejército Nacional No. 579 Piso 9, Col. Granada 11520 México, D.F., México Phone: +52-55-1101-2370 Fax: +52-55-5254-3147

 United Kingdom Anritsu EMEA Ltd. 200 Capability Green, Luton, Bedfordshire, LU1 3LU, U.K. Phone: +44-1582-433200 Fax: +44-1582-731303

• France Anritsu S.A. 12 avenue du Québec, Bâtiment Iris 1- Silic 612, 91140 VILLEBON SUR YVETTE, France Phone: +33-1-60-92-15-50 Fax: +33-1-64-46-10-65

 Germany Anritsu GmbH Nemetschek Haus, Konrad-Zuse-Platz 1 81829 München, Germany Phone: +49-89-442308-0 Fax: +49-89-442308-55

Italy Anritsu S.r.l. Via Elio Vittorini 129, 00144 Roma, Italy Phone: +39-6-509-9711 Fax: +39-6-502-2425

Sweden Anritsu AB Kistagången 20B, 164 40 KISTA, Sweden Phone: +46-8-534-707-00 Fax: +46-8-534-707-30

Finland Anritsu AB Teknobulevardi 3-5. FI-01530 VANTAA, Finland Phone: +358-20-741-8100 Fax: +358-20-741-8111

• Denmark Anritsu A/S Kay Fiskers Plads 9, 2300 Copenhagen S, Denmark Phone: +45-7211-2200 Fax: +45-7211-2210

Russia Anritsu EMEA Ltd. **Representation Office in Russia** Tverskaya str. 16/2, bld. 1, 7th floor Moscow, 125009, Russia

Phone: +7-495-363-1694 Fax: +7-495-935-8962

Spain Anritsu EMEA Ltd. **Representation Office in Spain** Edificio Cuzco IV, Po. de la Castellana, 141, Pta. 8 28046, Madrid, Spain Phone: +34-915-726-761 Fax: +34-915-726-621

 United Arab Emirates Anritsu EMEA Ltd. **Dubai Liaison Office**

902, Aurora Tower, P O Box: 500311- Dubai Internet City Dubai, United Arab Emirates Phone: +971-4-3758479 Fax: +971-4-4249036

Specifications are subject to change without notice.

• India

Anritsu India Private Limited 2nd & 3rd Floor, #837/1, Binnamangla 1st Stage, Indiranagar, 100ft Road, Bangalore - 560038, India Phone: +91-80-4058-1300 Fax: +91-80-4058-1301

Singapore Anritsu Pte. Ltd. 11 Chang Charn Road, #04-01, Shriro House Singapore 159640 Phone: +65-6282-2400 Fax: +65-6282-2533

• P.R. China (Shanghai) Anritsu (China) Co., Ltd. Room 2701-2705, Tower A, New Caohejing International Business Center No. 391 Gui Ping Road Shanghai, 200233, P.R. China Phone: +86-21-6237-0898

Fax: +86-21-6237-0899 P.R. China (Hong Kong) Anritsu Company Ltd. Unit 1006-7, 10/F., Greenfield Tower, Concordia Plaza, No. 1 Science Museum Road, Tsim Sha Tsui East, Kowloon, Hong Kong, P.R. China

Phone: +852-2301-4980 Fax: +852-2301-3545 Japan

Anritsu Corporation 8-5, Tamura-cho, Atsugi-shi, Kanagawa, 243-0016 Japan Phone: +81-46-296-6509 Fax: +81-46-225-8359

• Korea Anritsu Corporation, Ltd. 5FL, 235 Pangyoyeok-ro, Bundang-gu, Seongnam-si, Gyeonggi-do, 463-400 Korea Phone: +82-31-696-7750 Fax: +82-31-696-7751

 Australia Anritsu Pty. Ltd. Unit 20, 21-35 Ricketts Road, Mount Waverley, Victoria 3149, Australia Phone: +61-3-9558-8177 Fax: +61-3-9558-8255

Taiwan Anritsu Company Inc. 7F, No. 316, Sec. 1, NeiHu Rd., Taipei 114, Taiwan Phone: +886-2-8751-1816 Fax: +886-2-8751-1817

WWW.Valuetronics.com

160218